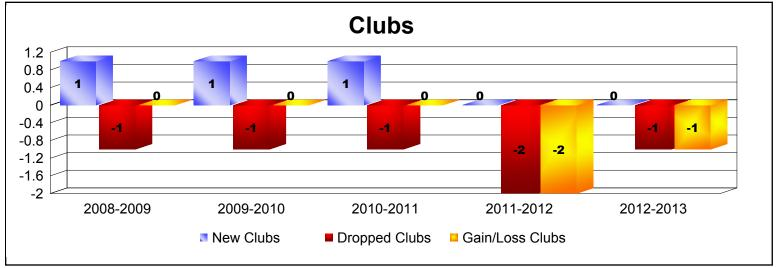
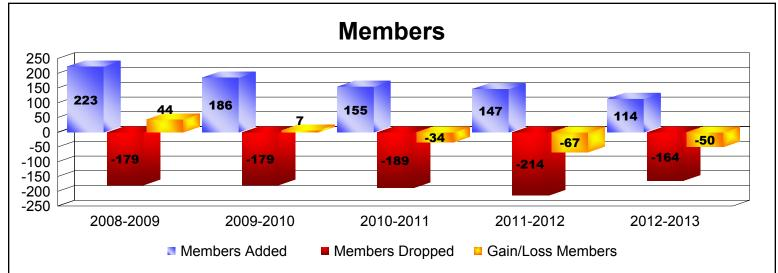
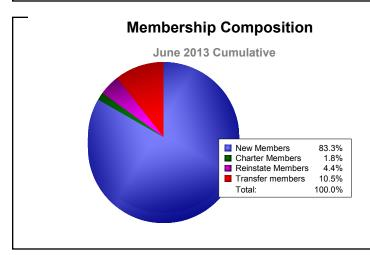
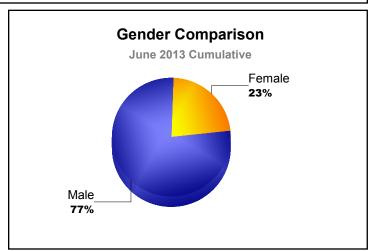
District 5M 5 As of June 2013 Cumulative

Year	New Clubs	Dropped Clubs	Gain/ Loss Clubs	New Members	Charter Members	Reinstate Members	Transfer Members	Total Member Added	Total Members Dropped	Gain/ Loss Members
2008-2009	1	-1	0	182	24	9	8	223	-179	44
2009-2010	1	-1	0	134	36	8	8	186	-179	7
2010-2011	1	-1	0	90	20	20	25	155	-189	-34
2011-2012	0	-2	-2	124	2	5	16	147	-214	-67
2012-2013	0	-1	-1	95	2	5	12	114	-164	-50
Average	1	-1	-1	125	17	9	14	165	-185	-20









MBR0065 Page 1 of 1 9/12/2013 11:21:15AM